

Planning Committee

Quarterly Finance Report

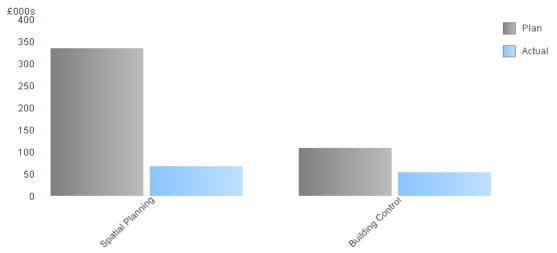
Report Period: Quarter 1, 2018/19

Dashboard

Quarter 1, 2018/19

Revenue Section									
Committee	YTD	YTD Var £000s	Var %	Forecast	Forecast Var £000s	Var %			
Spatial Planning		(267)	(79.7)%	igstyle igy igstyle igy igstyle igy igstyle igy igstyle igy igy igy igy igy igy igy igy	(200)	(15.0)%	3,4		
Building Control		(55)	(50.9)%	igstyle igy igstyle igy igstyle igy igstyle igy igstyle igy igy igy igy igy igy igy igy	0	0.0%			
Total		(322)	(72.6)%	Ø	(200)	(11.6)%			





Planning Committee's overall position at the end of Quarter 1 is an under spend of £322k.

The Belfast Planning Service operates on annual estimated expenditure of £3.5m which is offset by estimated annual fee income of £2.1m.

Planning fees are paid in full on application and apportioned as income at various stages of completion, the allocation being calculated by a facility within the portal.

At the end of Quarter 1 planned fee income from applications had been over-achieved by £174k whilst employee budgets were underspent by £93k due to interim vacancies within the approved structure.

The quarter 1 position for Planning Service is an underspend of £266,932

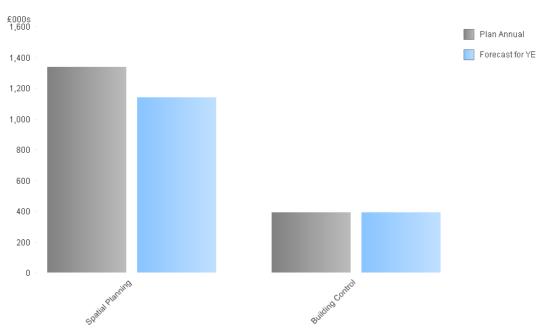
The Building Control Service operates on annual estimated expenditure of £4.1m which is offset by estimated annual fee income of £3.7m.

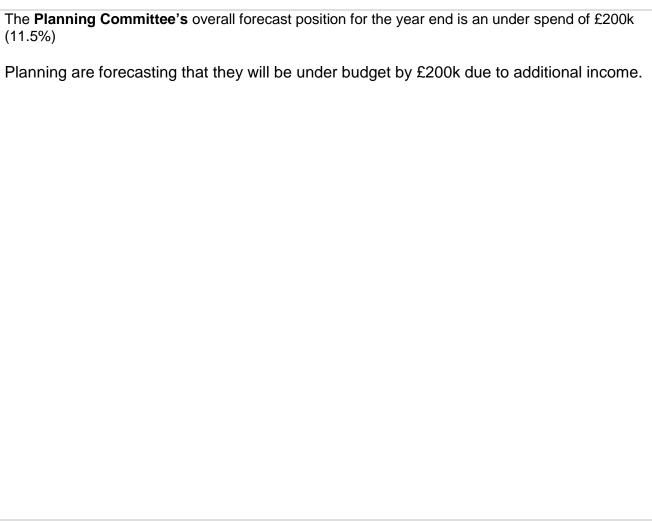
At the end of Quarter 1 the actual expenditure of £1,013k was £38k underspent across a number of areas including dangerous structures/dilapidations and services relating to signage.

However, the estimated fee income of £904k for Quarter 1 was overachieved by £17K due to additional income in relation to Energy Performance in Buildings, which is offset against a reduction in income for plan fees.

The quarter 1 position for Building Control Service is an underspend of £55,489.

Committee Net Revenue Expenditure: Forecast for Year End





Planning Committee

Section Expenditure Budgetary Analysis & Forecast

	Plan YTD £000s	Actuals YTD £000s	Variance YTD £000s	% Variance	Annual Plan 2018/2019 £000s	Forecast for Y/E at P3 £000s	Forecast Variance £000s	% Variance
Spatial Planning	335	68	(267)	(79.7)%	1,338	1,138	(200)	(15.0)%
Building Control	109	54	(55)	(50.9)%	393	393	0	0.0%
Planning Committee	444	121	(322)	(72.6)%	1,731	1,531	(200)	(11.6)%

QFR Planning Committee Q1 2018 Page 5